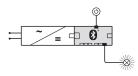


*

Häfele Connect Mesh 6-way distributor, with switching function

- > Control several light colours on one box!
- > Each output port can be controlled individually.











Häfele Connect Mesh App

- > Detects and reports new nodes in the network independently
- > Intuitively assign functions to switches
- > Set up light groups and scenes
- > Share your protected access with others
- > The Häfele Connect Mesh App is free for Apple iOS® and Android™.



> Area of application: For

> Version:

> Supplied with:

For on/off switching and dimming (0–100%) of monochrome lights; or, in conjunction with adapters, for the operation of multi-white lights, RGB lights, and electrically operated fittings With programmable switching input For standard Loox switches (switching

function programmable via app; each active component can control each passive component, see page 97)

Plastic

> Material: Plastic > Colour: Black

> Dim. (L x W x H): 120 x 50 x 16 mm

> Number of connections: 1x input port with box to box plug

1x output port with box to box socket

1x input port switch socket

6x output ports device sockets (2-pin), can be controlled from any active component of the network

1 distributor

Voltage	Max. connected wattage W	Cat. No.
5 12 V	60	850.00.042
5 24 V	90	850.00.043



The distance between the smartphone or tablet to the nearest Häfele Connect Mesh component is approx. 10 m. Multiple components create a network, and can also be placed approx. 10 m apart.



Please order adapter for multi-white lights, RGB lights, or electrically operated fittings separately, see page 99



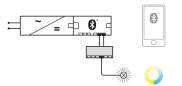
6-way distributor for monochrome lights or other 2-pin devices, such as electrically operated fittings, see page 104



Adapters

Häfele Loox5 multi-white adapter for Häfele Connect Mesh 6-way distributor





> Area of application: For connecting multi-white lights to the

Häfele Connect Mesh 6-way distributor

Material/colour: Plastic, blackDim. (L x W x H): 70 x 30 x 14 mm

> Number of connections: 2x input port with plug, monochrome

6x output ports device sockets,

multi-white

> Supplied with: 1 distributor with 80 mm lead

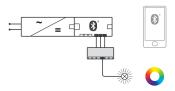
Voltage	Max. connected wattage W	Cat. No.
5 12 V	60	833.95.745
5 24 V	90	833.77.830



1 multi-white adapter occupies 2 output ports at the 6-way distributor.

Häfele Loox5 RGB adapter for Häfele Connect Mesh 6-way distributor





> Area of application: For connecting RGB lights to the

Häfele Connect Mesh 6-way distributor

Material/colour: Plastic, blackDim. (L x W x H): 70 x 30 x 14 mm

> Number of connections: 3x input port with plug, monochrome

6x output ports for device sockets, RGB

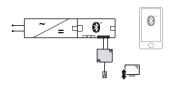
> Supplied with: 1 distributor with 80 mm lead

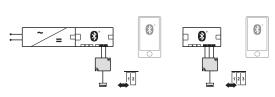
Voltage	Max. connected wattage W	Cat. No.
5 12 V	60	833.95.746
5 24 V	90	833.77.831



1 RGB adapter occupies 3 output ports at the 6-way distributor.

Häfele Connect Mesh adapter for electrically operated fittings





> Area of application: For connecting electrically operated

fittings to the Häfele Connect Mesh

6-way distributor.

> Supplied with: 1 distributor

Voltage		Number of connections	Cat. No.
5 12 V	TV lift adapter	Occupies 2 output ports	850.00.057
	eDrive 2 doors adapter	Occupies 2 output ports	850.00.058
	eDrive 3 doors adapter	Occupies 3 output ports	850.00.059